







# Technology loves you.

And it makes perfect sense. The all-new Sonata is winning hearts and minds with its advanced technologies that actually care for your well-being. Its advanced technologies work invisibly behind the scenes to liberate you from the worries and stress of driving and make you a smarter, better and safer driver. From the exterior styling to the driving dynamics, Sonata projects sensuous sportiness which serves as the guiding concept throughout Sonata's development. And because today's drivers want a smart, personalized experience, Sonata answers the call with a suite of connectivity and convenience features. Whatever your lifestyle, Sonata is the perfect fit that will open the door to a whole new world of driving freedom and pleasure.

## Make a statement with Sonata's transformational technology.

Sonata's high style not just sparks the emotions but also delivers high rewards with innovative design features like the gradient hidden light technology, a sure conversation starter that adds to Sonata's mystique. Sonata's high-tech image is reinforced with LED rear combination lamps and available full-LED front lighting. For a statement that expresses high performance, Hyundai offers an 18-inch alloy wheel package and premium Pirelli tires.



Radiator grille/LED daytime running lights (DRL)/LED Projection headlamps/front parking sensors



18 inch Alloy wheels



Horizontal LED rear combination tail lights







## A step closer to perfection.

Every detail of the Sonata is truly new yet all of the key touchpoints feel so familiar and instinctive to use — for a feeling of total trust and confidence. The new Sonata has a striking presence achieved through a harmonized balance between proportion, architecture, styling and technology. Every curve and every bend add to the premium accent of the car.

The all new Sonata: It really does bring you closer to driving perfection than ever before.



#### Rule the road.

Sonata flexes its muscles on command to keep you feeling confident and in charge of all driving situations. Whether cruising along the open highway or working through stop-and-go city traffic, there's a nimble yet dynamic quality that calms, relaxes and satisfies the driver. Steering is light yet precise and the ride is silky smooth. Premium appointments such as the head-up display and SuperVision gauge cluster further elevate driver's awareness and safety.





12.3" high resolution TFT LCD

Head-up display









#### **Sheer Rear.**

The design cues continue towards the rear. The connected LED Rear lamps are incorporated with rear air fins which create a unique style and enhance aerodynamic performance. The rear bumper design and extended LED lights provide a broad stance, giving Sonata its perfect blend of sporty and classy look. Rear parking sensors, smart trunk opener and rear LED fog lamps further provide the driver convenience on journeys long and short.



Horizontal LED rear combination tail lights



**Smart Trunk** 



Sporty rear bumper/Rear parking sensors/Rear camera

## My comfort zone.

Sonata has a way of becoming a part of you, an extension of your body. Its seats cradle you while gauges, control knobs and pedals align perfectly with eyes, hands and feet for a sense of complete confidence and total control.

The floating infotainment display offers you latest features and connectivity, while you nestle comfortably in the Leather upholstered luxury seats.



8" floating infotainment system display







10-way powered driver seat with lumbar support

#### Arrive relaxed.

Sonata takes equally good care of its passengers with seats that bolster and support the spine's natural S-curve so you can really feel the difference that good design makes. The relaxation comfort seat allows the front passenger to unwind by replicating the spinal support of a reclining chaise lounge to achieve a feeling of near weightlessness.



60:40 split folding seats



Rear seat with armrest

### Maximum engagement.

Step inside and discover an interior that engages and satisfies all the senses. The cabin is a visual feast projecting elegance and warmth while delivering a rich tactile experience. The dials of the SuperVision cluster come to life with stunning clarity and show impressive depth. Numbers and batons are crisp and clean with the gauges scoring big points for their elegance and functional simplicity.



12.3 inch full LCD cluster/Integrated driving mode (Comfort/Smart/Eco/Sport/Custom)

The SuperVision cluster seamlessly integrates an expanded array of information presented in clear, concise and colorful graphics. By automatic adjustment of the transmission shift schedule, the integrated driving mode offers the driver a choice of five types of drive settings to suit drive preference, each displayed in its own specific color.



Remote engine start



Wireless smartphone charging system

Lost or misplaced recharging cords? The cord is a thing of the past with the wireless smartphone charging system that ensures your phone will never go dead.



Push start button



Smart door handle with welcome light

### Power with precision.

Sonata dials it up with a choice of two new and improved powertrains mated to a six-speed automatic gearbox. Gear selection is controlled by a new shift-by-wire selector that makes for safer, more precise and fool-proof gear changes and its smaller footprint clears up valuable space on the center console. This same push-button convenience is brought to the electronic parking brake which comes with auto-hold that allows the driver to remove his foot from the brake pedal during stops to relax the leg muscles while maintaining brake pressure.

#### 2.0 MPi Gasoline Engine

Maximum Power HP/6,200 rpm

192

Maximum Torque nm/4,500 rpm

#### 2.5 MPi Gasoline Engine

180

Maximum Power HP/6,000 rpm

232

Maximum Torque nm/4,000 rpm



Shift-by-wire automatic transmission

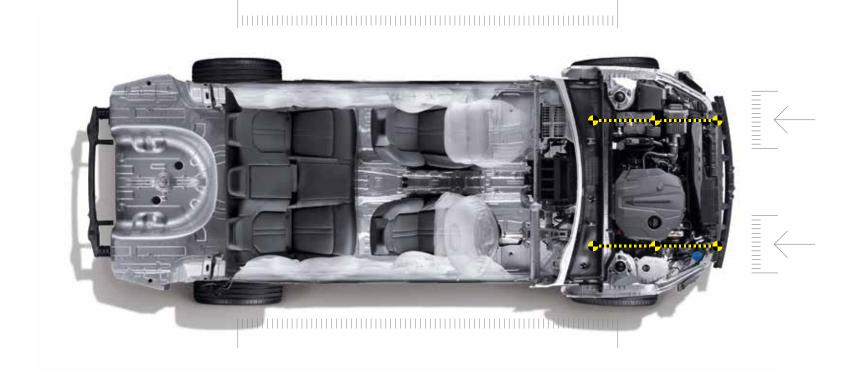






### Take every precaution.

Sonata leaps to the front of the race for a lighter, more rigid body structure by using more high-specification steel alloys than ever before. Not only is the body the stiffest ever, but it is 24 kg lighter and quieter than previous generation models. That ensures Sonata meets and, in many cases, even exceeds the most stringent crash safety test standards in the world.



#### Multiple skeleton engine room structure

Safety critical sub-substructures, particularly the dash crossmembers and A-pillars are made with hot-stamped steel to attain the highest possible rigidity and better withstand crash impact forces. The novel design even protects cabin occupants against the dangers of secondary impacts—the collisions that can often take place after the initial collision

#### 6 airbag system

- 1) Dual SRS Airbags (D+P)
- 2) Front Seat Side (Driver+Passenger)
- 3) Curtain Airbags

## Always Safe.

A road mishap may not be on your radar, but Hyundai Sonata is best-in-class when it comes to your safety. All geared up with Auto Brake Hold, Electronic Parking Brake, Electronic Stability Control, Hill-Start Assist, ISOFIX Child Seat Anchors and 6 Airbags. Sonata's top-notch safety technology loves and protects you like family.

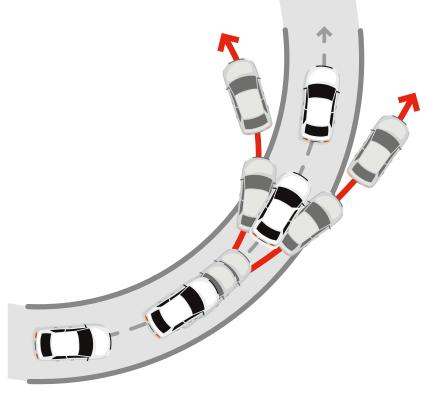




Auto brake hold Auto child lock




Hill-Start Assist



Electronic Stability Control (ESC) and Traction Control







Panoramic roof

#### Features.



Front personal LED Lamps



Rear window curtain



LED headlamps (Projection type)/Daytime running light (LED)



Horizontal LED Rear Tail lights with LED turn signal lamps



Rear AC vents



Black & Chrome coating radiator grille



LED high mount stop lamp



Powered rear curtain



18" Alloy wheel



Wireless charging



Dual zone automatic climate control



Rear armrest



Rear camera and concealed boot lid button



Shift-by-wire 6-Speed automatic transmission



8" Floating infotainment system display



10-way powered Driver Seat + 4 way powered Passenger Seat

#### Interior colors.



Camel two-tone interior



Leather

#### **Exterior colors.**



Polar White Metallic Silver Hampton Gray Oxford Blue Diamond Metallic Black

#### Specifications.







#### Specifications.

	Туре		Sonata 2.0	Sonata 2.5
	Body Type		Sedan	Sedan
	Exterior L x W x H (r	mm)	4900 x 1860 x 1445	4900 x 1860 x 1445
	Wheelbase (mm)		2840	2840
	Ground Clearance (	mm)	155	155
	Kerb Weight (kg)		1415	1415
Dimensions	Gross Vehicle Weight (kg)		1960	1975
	Minimum Turning Radius (m)		5.48	5.48
	Number of Doors		4 doors	4 doors
	Seating Capacity		5 persons	5 persons
	Number of Seating Rows		2 rows	2 rows
	Luggage Compartment Capacity (Ltr.)		510	510
	Fuel Type		Petrol	Petrol
	Emission Standard		Euro 2	Euro 2
	Displacement (cc)		1999	2497
	Max Power kW (HP)/rpm		115 (152)/6200	132 (180)/6000
	Max Torque N-m/rp	om	192/4500	232/4000
ngine	Engine Type		DOHC 16-Valve w/ Dual CVVT	Smart Stream 2.5 MPi
	Cylinders		In-Line 4-Cylinder	In-Line 4-Cylinder
	Compression Ratio		10.3	10.5:1
	Fuel System		MPi	MPi
	Fuel Tank Capacity (I)		60L	60L
	Drive		2WD	2WD
	Transmission		6-Speed A/T	6-Speed A/T
rive Type & Transmission	Gear		Button (Shift by Wire)	Button (Shift by Wire)
	Drive Mode Select		Smart/Sport/Eco/Custom/Comfort	Smart/Sport/Eco/Custom/Comfort
		Wheel Type	Alloy Wheel	Alloy Wheel
	Wheel & Tyre	Wheel Size	18"	18"
/heel & Tyre	, , ,	Tyre Size	235/45/R18	235/45/R18
,		Full Size Wheel & Tire	0	0
	Spare Tyre	Wheel Type	Alloy Wheel	Alloy Wheel
	Front		McPherson Strut	McPherson Strut
uspension	Rear		Multi-link	Multi-link
		Material	4-Spoke Leather	4-Spoke Leather
teering Wheel	Steering Wheel	Electronic Power Steering	0	0
<u> </u>	Steering wileer	Adjustment	Tilt & Telescopic	Tilt & Telescopic
	Brake	Front	Disc 16"	Disc 16"
Brake		Rear	Disc 15"	Disc 15"
	Anti-Lock Braking System (ABS)		0	0
	Electronic Brake-Force Distribution (EBD)		0	0
	Brake Assist (BA)		0	0
	Diake Assist (BA)		0	0
		Auto Brake Hold		

	Туре		Sonata 2.0	Sonata 2.5
Locks & Security		Central Door Locking	∘ (D+P)	∘ (D+P)
	Door Locking	Speed Sensing Door Lock	o	0
		Child Safety Lock	Auto	Auto
	Remote Fuel-Lid		0	0
	Tail Gate Opener		0	0
	Smart Trunk Opener		0	0
	Remote Boot Lid Opener		0	0
		Keyless Entry	Smart Key	Smart Key
	K C-+	Burglar Alarm	0	0
	Key Set	Push Start Button	o	0
		Remote Engine Start	0	o
	Immobilizer		0	0
	Front Radiator Grille		Black & Chrome Coating	Black & Chrome Coating
	D	Front	Body Color with Piano Black	Body Color with Piano Black
	Bumper	Rear	Body Color with Piano Black	Body Color with Piano Black
		Finish	Body Color with Piano Black Coating	Body Color with Piano Black Coating
	Side Mirror	Electrically Adjustable	o	0
exterior	Side Mirror	Electrically Retractable	o	0
xterior		with Turn Signal	∘ (LED)	o (LED)
	Mud Guard (Front & Rear)		o	0
	Side Skirt		Body Color w/ Black Paint	Body Color w/ Black Paint
	Rear LED Reflector		0	0
	Scuffplate		0	0
	Front Splitter		o (Piano Black)	o (Piano Black)
	Door Trim		Camel Two-Tone (Leather)	Camel Two-Tone (Leather)
	Map Pocket		0	0
)oor	Door Outside Handle		Body Colored	Body Colored
7001	Door Inside Handle	)	Chrome Coating	Chrome Coating
	Door Sash Blackout		0	0
	Power Window		Auto Up/Down & Safety (D+P)	Auto Up/Down & Safety (D+P)
	Inside Rear View M	lirror	ECM	ECM
Roof	Sunvisor		Vanity Mirror with Illumination	Vanity Mirror with Illumination
	Panoramic Roof		0	0

#### Specifications.

	Туре		Sonata 2.0	Sonata 2.5
	Seat Upholstery		Leather	Leather
Seat		Headrest	Up/Down (D+P)	Up/Down (D+P)
		Seat Height Adjuster	Powered (Driver only)	Powered (Driver only)
		Power Seat	Driver (8-way) & Passenger (4-way)	Driver (8-way) & Passenger (4-way)
	Front Seat	Lumbar Support	Powered (Driver Only)	Powered (Driver Only)
		Centre Console Box	0	0
		Footrest	0	0
		Seat Back Pocket	∘ (D+P)	∘ (D+P)
		Headrest	Up/Down (LH/RH/CTR)	Up/Down (LH/RH/CTR)
		Armrest with Cup Holder	0	0
		Rear USB Charging	0	0
	Rear Seat	Rear Seat Reclining	60:40 Folding	60:40 Folding
		Rear Door Side Curtain	0	0
		Power Rear Sunshade	×	o (Powered)
		Leather Foamed Seat Corners	0	0
		Headlamp	Tetra LED Projection Headlamp	Tetra LED Projection Headlamp
	Front	Daytime Running Lamp	<ul> <li>With Gradient Hidden Light Technology</li> </ul>	<ul> <li>With Gradient Hidden Light Technology</li> </ul>
		Headlight Delay	0	0
		Rear Combination Lamp	Horizontal LED rear combination tail lights	Horizontal LED rear combination tail lights
ting	Rear	High Mount Stop Lamp	0	0
	Rear	Rear Fog Lamp	LED	LED
		Air Fins	0	0
	Cabin	Front Personal Lamp	LED	LED
	Cabiii	Rear Reading Lamp	LED	LED
Instrument	Cluster Type		12.3 Inch High Resolution TFT LCD	12.3 Inch High Resolution TFT LCD
	Illumination Din	nmer	0	0
	Head-up Displa	у	X	0

	Туре		Sonata 2.0	Sonata 2.5
	Auto Light Contro	ol	0	0
Comfort & Safety		Driver	0	0
	Air Dan	Passenger	0	0
	Air Bag	Front Seat Side	×	0
		Curtain	X	0
	Seat Belt	Front	3-Point ELR x 2 with Pretensioner and Force Limiter	3-Point ELR x 2 with Pretensioner and Force Limiter
	Seat Beit	Rear	3-Point ELR x 3	3-Point ELR x 3
	ISOFIX Child Seat Anchors		0	0
	Electronic Stabili	ty Control (ESC)	0	0
	Hill-Start Assist C	ontrol (HAC)	0	0
	Traction Control	System (TCS)	0	0
	Rear Occupant Alert		0	0
	Parking Sensor		Front & Rear	Front & Rear
	Auto Cruise Cont	rol	0	o
	Steering Wheel S	witches	o (Audio + MID + Voice Control + Cruise Control)	o (Audio + MID + Voice Control + Cruise Control)
	Paddle Shifters		0	0
	Trip Computer		0	0
	Seat Belt Warning	9	o (D Only)	o (D Only)
	Battery Charger		Wireless & USB	Wireless & USB
		AM/FM Radio	0	0
	Audio	MP3	0	0
	Audio	Screen	8" Display	8" Display
		Floating Screen	0	0
AVN	Conectivility	USB/AUX	0	0
		Bluetooth	w/ Voice Recognition	w/ Voice Recognition
	Camera	Rear View Camera	w/ PG-Dynamic guidelines	w/ PG-Dynamic guidelines
	Number of Speak	ers	6	6
	Antenna		Shark Fin	Shark Fin
Heater & Air Conditioner	Air Conditioner		Dual Zone Automatic Climate Control	Dual Zone Automatic Climate Control
	Auto Defogger		0	0
	Rear AC Ventilation		0	0
iper	Rain-sensing Wip	pers	0	o

- The above values are results from internal testing and are subject to change after validation.
- Some of the equipment illustrated or described in this catalogue may not be supplied as standard equipment and may be available at extra cost.
- Hyundai Nishat Motor (Private) Limited reserves the right to change specifications and equipment without prior notice.
- The color plates shown may vary slightly from the actual colors due to the limitations of the printing process.
- Please consult your dealer for full information and availability on colors and trims.



