



Dealer Stamp

Hyundai Nishat Motor (Private) Limited

1-B, Aziz Avenue, Canal Bank Road, Gulberg V, Lahore





Experience everything.

Hyundai SANTA FE isn't just a vehicle; it's a gateway to new destinations and unforgettable experiences. It's a journey that allows you to embrace the thrill of driving a hybrid, a car that seamlessly integrates cutting-edge technology with unparalleled efficiency while enriching every aspect of your life. With SANTA FE, prepare to be captivated by the wonders that await you.




Rediscovering happiness.

No matter what lies ahead, SANTA FE ensures that every day begins on a high note.

Whether it's your everyday routine or a special occasion to surprise your loved ones, the SANTA FE effortlessly accommodates your family, providing comfort, convenience, and style. Life is simply better in the company of SANTA FE, enhancing every moment along the way.







Command the road with confidence.

Immerse yourself in SANTA FE's commanding presence and luxurious design that exudes power, class, and prestige. Its wide cascading grille, coupled with the distinguished T-shaped LED daytime running lights, creates an awe-inspiring sight. The captivating touch of elegance and luxury makes a lasting impression on the road.

Cascading Radiator Grille



T-Shaped DRLs



LED Headlamps



Captivating from every angle.

As you glide along the open road, the sleek and aerodynamic profile of Hyundai SANTA FE effortlessly captures your attention. Its sculpted curves and confident outlook gives you an unrivaled presence wherever you go.

Chrome Beltline Molding




19" Alloy Wheels



Chrome Side Garnish







An aesthetic masterpiece.

The rear design of the Hyundai SANTA FE showcases a stylish and sporty look. The bold stance is accentuated by the sweeping horizontal line that seamlessly connects the rear combination lamps and tailgate garnish, while the striking rear LED lights and wide rear bumper add a touch of elegance and modernity to the design.

Sporty Bumper



LED Tail Lamps



Smart Auto Tailgate



Fuel your passion.

The Hyundai SANTA FE Hybrid.



Experience the thrill of the dynamic 1.6 Turbo GDi HEV engine, seamlessly integrating a gasoline engine and electric motor for exceptional hybrid performance. With remarkable fuel efficiency and All-Wheel Drive (AWD) capability, the SANTA FE ensures confident handling and control in various road conditions. Each drive becomes an exhilarating experience while keeping you in perfect harmony with the environment.

1.6 T-GDi Gasoline Engine

 $180^{\,\text{Maximum Power}}_{\,\text{ps/5,500rpm}}$

27.0 Maximum Torque kg.m/1,500~4,500 rpm

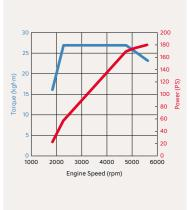
Hybrid Electric Motor

44.2kW Maximum Power

264Nm Maximum Torque

Combined System Output

 $169 \text{kW}_{\text{@5,500rpm}}^{\text{Maximum Power}} \quad 350 \text{Nm} \quad \text{Maximum Torque} \\ \text{@1,000~4,500 rpm}$








Master your drive.

From unmatched fuel efficiency to luxuriously smooth rides and exhilarating sporty drives – our versatile drive modes ensure you're always in control. And when adventure calls, our terrain mode elevates your journeys allowing you to confidently conquer varying terrains with enhanced traction control and optimized performance.

Multi-Terrain Control

When challenges arise, rely on Snow, Mud, and Sand modes for optimal traction on various rough terrains.









Choose how you drive.

With its versatile drive modes, SANTA FE anticipates your every driving need and road condition. Optimize your efficiency with Eco Mode or embrace dynamic performance using Sport Mode. Intuitively adapting to changing conditions, Smart Mode delivers a personalized and exhilarating drive.

ECO Mode



Sports Mode



Smart Mode



Ultimate control with HTRAC.

With Hyundai's advanced HTRAC system, conquer any terrain with confidence. This intelligent technology optimizes traction and stability, ensuring a smooth and enjoyable ride in diverse driving conditions. Whether you're navigating through challenging terrains or cruising along city streets, SANTA FE's HTRAC system ensures exceptional control and a peace of mind.

HTRAC All-Wheel Drive

This system automatically senses slippery or unstable driving conditions that even the driver may not detect and proactively balances power between the front and rear wheels to ensure stability at all times.







Where modern technology meets seamless convenience.

Experience the cutting-edge technology of the Hyundai Santa Fe, where convenience meets innovation. With the remote engine start, you can effortlessly initiate your journey from a distance, ensuring a comfortable climate before you step in. The push start button and smart keyless entry seamlessly streamline your driving experience, offering hassle-free access and ignition at your fingertips.

Remote Engine Start



Smart Keyless Entry




Push Start









Connected journeys on the go.

As you settle in, you'll discover a host of cutting-edge technologies at your fingertips. The state-of-the-art infotainment system offers smart connectivity with Android Auto and Apple CarPlay, allowing you to effortlessly integrate your phone and enjoy immersive audio through the premium sound system.

8" Infotainment System



Premium Harman Kardon Speakers



Upscaled space surrounding you.

Experience the intelligently designed console to elevate overall comfort and sophistication in the interior space. Immerse yourself in unmatched convenience and cutting-edge innovation as you interact with the high-tech controls and smart features, elevating your driving experience.





Premium Centre Console



Harmonious Comfort with Auto Dual-Zone Climate Control



Wireless Charger



Shift-By-Wire Automatic Transmission



Ventilated Seats




Heated Seats





Making every day comfortable.

Experience unrivaled comfort, advanced technology, and a luxurious ambiance inside with SANTA FE. Designed with an expansive 7-seat configuration, the generous cabin space ensures every passenger rides in the lap of luxury. Whether you're seated in the front or the back, the spacious interior promises ample room for relaxation and ease. In Hyundai SANTA FE, every moment spent behind the wheel is a testament to the art of making everyday journeys as comfortable, technologically advanced, and grand as possible.



Navigating the future.

The futuristic instrument cluster, complemented by a head-up display, creates a luxurious and high-tech ambiance. Seamlessly displaying all essential information, it grants you effortless control and access to a myriad of advanced features.



Multi-Function Steering Wheel

Media controls, cruise control and call controls




12.3" Digital Driver's Display



Heated Steering Wheel



Heads Up Display (HUD)



Luxury on demand.

From the ergonomically crafted front seats with adjustable options to the versatility of seating configurations, every journey is tailored to your comfort. Indulge in the luxury of heated and ventilated seats, ensuring a cozy and personalized driving experience for you and your passengers, making every journey a cherished memory.



Heated Leather Seats



Memory Seats



Ventilated Leather Seats



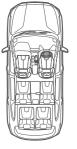
10-Way Power Adjustment + Driver 4-way Lumbar Support



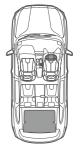


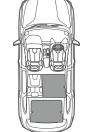
Powered by comfort.

The flexible seating options and convenient features ensure you and your family are accommodated comfortably. Effortlessly fold and slide the second-row seats forward at the press of a button, providing smooth access to the third row. The redesigned platform maximizes space in the second row and cargo area, ensuring a comfortable journey for all.











2nd Row Seat Folding Button




Easy 3rd Row Access



Rear A/C





Safer journeys for you and your loved ones.

SANTA FE is designed to smartly minimize the dangers in our everyday driving environment to ensure safety. With its intelligent features and intuitive functionality, SANTA FE provides a reassuring driving experience that prioritizes your well-being. So, the next time you feel at ease backing out of a tight space or parking in a tricky spot, just know that SANTA FE's got your back. Beyond its undeniable elegance and features, SANTA FE also prioritizes your safety, ensuring every drive is as secure as it is splendid.

Traction Control



ISOFIX Child Restraint System



6 SRS Airbags



Downhill Brake Control (DBC)



Hill-Start Assist Control (HAC)



Rear Cross-Traffic Collision Warning



Safe Exit Alert



Blind Spot View Monitor



Surround View Monitor



Rear Occupant Alert



Front & Rear Parking Sensors



Features



T-Shaped Daytime Running Lights (DRLs)



19" Alloy Rims



Full LED Head Lamps



Panoramic Sunroof





Front & Rear Parking Sensors



LED Outside Mirror Repeaters with Puddle Lamps Chrome Outdoor Handles with Welcome Lights



Full LED Tail Lights



Blind Spot Detection



Smart Tailgate System



Push Start Button



Wireless Phone Charging



Shift-By-Wire Automatic Transmission



Full Auto Dual Zone Air Conditioning System





Heated & Ventilated Front Seats

8" Infotainment System



Powered Seats

Paddle Shifters





3rd Row A/C


Interior colors




Black one-tone Interior



Camel two-tone Interior



Exterior colors





Specifications

Variant		Smart	Signature
Dimensions			
Body Type		D SUV	D SUV
Exterior L x W x H (mm)		4785 x 1900 x 1710	4785 x 1900 x 1710
Wheelbase (mm)		2765	2765
Ground Clearance (mm)		176	176
Kerb Weight (kg)		1780-1918	1845-1983
Gross Vehicle Weight (kg)		2580	2630
Minimum Turning Radius (m)		5.70	5.70
Number of Doors		5 doors	5 doors
Seating Capacity		7 persons	7 persons
Number of Seating Rows		3 rows	3 rows
Luggage Compartment Capacity (I)		782 Litre (max.)	782 Litre (max.)
Engine			
Fuel Type		Petrol	Petrol
Emission Standard		Euro 5	Euro 5
Displacement (cc)		1598	1598
Max. Power (kW (HP) / rpm)		132(177)/5500	132(177)/5500
Max. Torque (Nm / rpm)		265/1500-4500	265/1500-4500
Engine Type		1.6 T-GDi HEV Engine	1.6 T-GDi HEV Engine
Cylinders		In-Line 4-Cylinder	In-Line 4-Cylinder
Compression Ratio		10.5	10.5
Fuel System		GDI	GDI
Intake System		Turbo Charged	Turbo Charged
	Electric Motor type	Permanent Magnet Synchronous Motor	Permanent Magnet Synchronous Motor
Electric Motor	Max. Power (kW)	44.2	44.2
	Max. Torque (Nm / rpm)	264/1600	264/1600
Combined System Output	Max. Power (kW (HP) / rpm)	169(227)/5500	169(227)/5500
	Max. Torque (Nm / rpm)	350/1000-4400	350/1000-4400
Battery	Туре	Lithium Ion Polymer	Lithium Ion Polymer
	Capacity (KWH)	1.49	1.49
	Voltage (V)	270	270
Fuel Tank Capacity (I)		67	67

Specifications

Variant		Smart	Signature
Drive Type & Transmission			
Drive		FWD	AWD
Transmission		6-Speed A/T	6-Speed A/T
Drive Mode Select		O (Smart, Eco, Sport)	○ (Smart, Eco, Sport)
Multi-Terrain Mode		X	(Snow, Mud, Sand) + Active On-demand 4WD
Wheel & Tire			
	Wheel Type	Alloy	Alloy
Wheel & Tyre	Wheel Size	19"	19"
	Tyre Size	235/55 R19	235/55 R19
Carana Tima	Full Size Wheel & Tire	0	0
Spare Tyre	Wheel Type	Alloy Wheel	Alloy Wheel
Tyre pressure monitoring System	1	0	0
Suspension			
Front		MacPherson Strut Type	MacPherson Strut Type
Rear		Multi-link Type	Multi-link Type
Steering Wheel			
	Material	4-Spoke Leather Wrapped + Heated	4-Spoke Perforated Leather Wrapped + Heated
Steering Wheel	Power Steering	0	0
	Adjustment	Tilt & Telescopic	Tilt & Telescopic
Brake			
DI.	Front	17" Disc (Ventilated)	17" Disc (Ventilated)
Brake	Rear	17" Disc (Ventilated)	17" Disc (Ventilated)
Anti-Lock Braking System (ABS)		0	0
Auto Brake Hold		0	0
Electronic Brake-Force Distribution (EBD)		0	0
Brake Assist (BA)		0	0
Electronic Stability Control (ESC)		0	0
Downhill Brake Control (DBC)		0	0
Hill-Start Assist Control (HAC)		0	0
Traction Control System (TC/TCS)		0	0
Parking Brake	Electronic Parking Brake (EPB)	0	0

Specifications

Variant		Smart	Signature
Brake			
Rear Axle Function	Differential Lock	Χ	0
Locks & Security			
Door Locking	Central Door Locking	0	0
	Speed Sensing Door Lock	0	0
	Child Safety Lock	O (Manual)	O (Power, Auto)
Powered Tail Gate		X	0
Smart Tail Gate		0	0
	Keyless Entry	Smart Entry	Smart Entry
Key Set	Burglar Alarm	0	0
	Push Start Button	0	0
Immobilizer		0	0
Exterior			
Front Radiator Grille		Black & Chrome coating	Black & Chrome coating
Bumper	Front	Two Tone	Two Tone
bumper	Rear	Two Tone	Two Tone
	Finish	Two Tone	Two Tone
	Electrically Adjustable	0	0
Side Mirror	Electrically Retractable	O (Heated)	○ (Heated)
	Puddle lamps	0	0
	with Turn Signal	0	0
Mud Guard (Front & Rear)		0	0
Side Moulding		Chrome	Chrome
Side Sill Moulding		Black	Black
Outside Weather Strip		0	0
Spoiler		0	0
Skid Plate		Chrome	Chrome
Door			
Door Trim		Single Tone (Black)	Single Tone (Black)
Map Pocket		0	0
Door Outside Handle		Body Color	Body Color + Satin Chrome

Specifications

Variant		Smart	Signature
Door			<u> </u>
Door Inside Handle		Chrome	Chrome
Door Sash Blackout		Silver Beltline	Silver Beltline
Power Window		0	0
Rear Door Curtains		X	0
Roof			
Inside Rear View Mirror		ECM	ECM
	Vanity Mirror	O (D&P)	○ (D&P)
Sun visor	with Illumination	0	0
Sunroof		O (Panoramic)	O (Panoramic)
Roof Rails		O (Chrome)	O (Chrome)
Antenna		Shark Fin	Shark Fin
Seat			
Seat Upholstery		Leather	Leather
	Headrest	Up / Down	Up / Down
	Powered Seat Height Adjuster	○ (D+P)	○ (D+P)
	Power Seat	Driver 8-way / Passenger 8-way	Driver 10-way / Passenger 8-way
	Lumbar Support	Driver 2-way	Driver 4-way
Front Seat	Memory Seats	Х	Driver Only
	Heated Seats	0	0
	Ventilated Seat	X	0
	Centre Console Box	0	0
	Seat Back Pocket	0	0
	Headrest	Up/Down (LH/RH/Center)	Up/Down (LH/RH/Center)
Rear Seat	Armrest with Cup Holder	0	0
	Rear Seat Reclining	60:40 Folding	60:40 Folding
3rd Row Seats	Туре	50:50 Folding	50:50 Folding
	Headrest	Up/Down (LH/RH)	Up/Down (LH/RH)
Seat Belt			
Coat Balt	Front	3 point ELR (with pretensioner & force limiter)	3 point ELR (with pretensioner & force limiter)
Seat Belt	Rear	3 point ELR (with pretensioner & force limiter)	3 point ELR (with pretensioner & force limiter)t
Child Restraint System		ISOFIX	ISOFIX

Specifications

Variant		Smart	Signature
Lighting			
Front	Head Lamp	LED Lamps (Multi MFR)	Dual LED Lamps (Low & High Projection)
	Daytime Running Lamp	LED	LED
	Welcome Lamps	0	0
	Auto Light Control	0	0
	Rear Combination Lamp	LED	LED
Rear	High Mount Stop Lamp	LED (on Spoiler)	LED (on Spoiler)
	Rear Fog Lamp	LED	LED
	Front Personal Lamp	○ (LED)	○ (LED)
0-1-1-	Ambient Light	0	0
Cabin	Rear Reading Lamp	○ (LED)	○ (LED)
	Cargo Lamp	○ (Bulb)	○ (Bulb)
nstrument			
Cluster Type		12,3" Super Vision + Full TFT LCD Info + Rheostat	12.3" Super Vision + Full TFT LCD Info + Rheostat
Head-up Display		X	0
Comfort & Safety			
arking Sensor		Front + Rear	Front + Rear
Auto Cruise Control		0	0
Steering Wheel Remote C	Control	0	0
Remote Engine Start		0	0
Paddle Shifters		0	0
Rear Cross-Traffic Collision Warning (RCCW)		X	0
Seat Belt Warning		Driver only	Driver only
Battery Charger		Wireless Charger + 2 power outlets (180W)	Wireless Charger + 2 power outlets (180W)
Blind Spot View Monitor		X	0
Blind Spot Collision Warning		X	0
Rear Occupant Alert		O (without sensor)	O (with sensor)
Airbags		6 (Front, Side & Curtain)	6 (Front, Side & Curtain)
Safe Exit Alert		X	0

- The above values are results from internal testing and are subject to change after validation.
- Some of the equipment illustrated or described in this catalog may not be supplied as standard equipment and may be available at extra cost.
- Hyundai Nishat Motor (Private) Limited reserves the right to change specifications and equipment without prior notice.
 The color palettes shown may vary slightly from the actual colors due to the limitations of the printing process.
- Please consult your dealer for full information and availability on colors and trims.

*Specifications may vary without prior notice **Terms & Conditions Apply

Specifications

Variant		Smart	Signature
AVN			
Audio	AVN Screen Size	8" Display	8" Display
	AM / FM Radio	0	0
	MP3	0	0
Connectivity	USB / AUX	USB (x5)	USB (x5)
Connectivity	Bluetooth	0	0
Android Auto & Apple Car Play		0	0
Wireless Charging		0	0
	Rear View Camera	0	0
Camera	Front View Camera	X	0
	Surround View	X	0
Number of Speakers		6	9 + 1 Woofer (Harman Kardon)
Heater & Air Conditioner			
Air Conditioner		Auto Dual Zone (+ RR Manual)	Auto Dual Zone (+ RR Manual)
Auto Defogger		0	0
Rear AC Ventilation (2nd Row)		0	0
3rd Row AC		O (Manual control)	○ (Manual control)
Wiper			
Rain-sensing Wipers		0	0
Rear Wiper		0	0







Overall Length (mm) Wheel Base (mm)



4,785

2,765

Overall Height (mm - including Roof Rack)



*Whichever comes first **Terms and conditions apply

100,000 km Warranty Coverage

Wheel Tread (mm)